PROCESS ANALYSIS

IENG 301
FUNDAMENTALS OF
WORK STUDY AND
ERGONOMICS

PROCESS ANALYSIS

The entire system or process of doing work should be studied before undertaking a thorough investigation of a specific operation in the process. Such an over-all study will ordinarily include an analysis of each step in the manufacturing process or system.

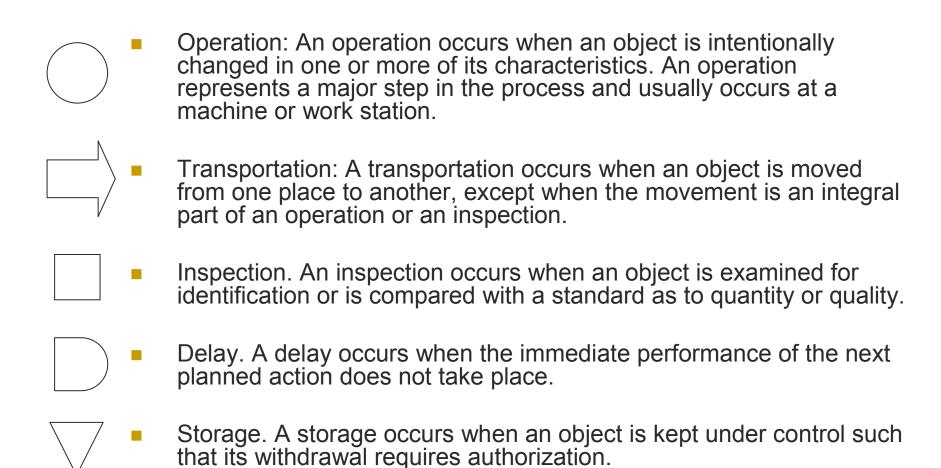
- The process chart is a device for recording a process in a compact manner, as a means of better understanding it and improving it.
- The chart represents graphically the separate steps or events that occur during the performance of a task or during a series of actions.
- The chart usually begins with the raw material entering the factory and follows it through every step, such as transportation to storage, inspection, machining operations, and assembly, until it becomes either a finished unit itself or a part of a subassembly.
- The process chart might, of course, record the process through only one or a few departments.

- A careful study of such a chart, giving a graphic picture of every step in the process through the factory, may suggest improvements.
- It is frequently found that
 - certain operations can be eliminated entirely or that a part of an operation can be eliminated,
 - that one operation can be combined with another,
 - that better routes for the parts can be found,
 - more economical machines used,
 - delays between operations eliminated, and
 - other improvements made,
 all of which serve to produce a better product at a lower cost.

- The process chart assist in showing the effects that changes in one part of the process will have on other parts or elements.
- Moreover, the chart may aid in discovering particular operations, in the process, which should be subjected to more careful analysis.

The process chart, like other methods of graphic representation, should be modified to meet the particular situation. For example, it may show in sequence the activities of a person, or the steps that the material goes through. The chart should be either the man type or material type and the two types should not be combined.

- Many years ago the Gilbreths devised a set of 40 symbols which they used in making process charts.
- The American Society of Mechanical Engineers has established as standard the five symbols listed below. This set of symbols is a modification of the four most widely used symbols of Gilbreths, in that the arrow replaces the small circle and a new symbol has been added to denote a delay.



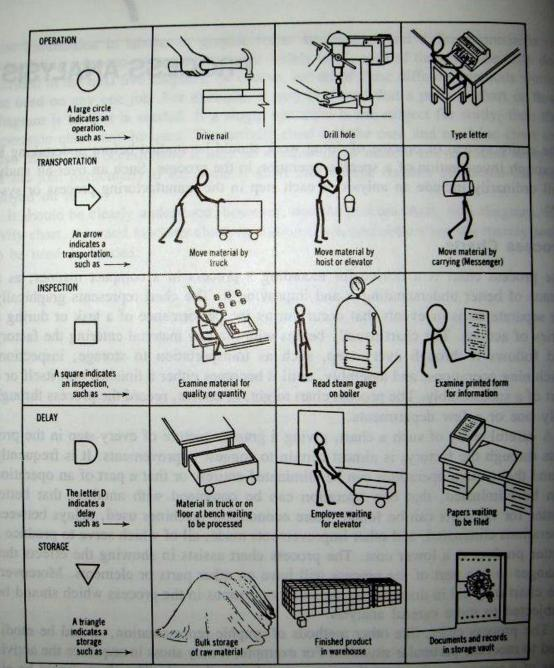
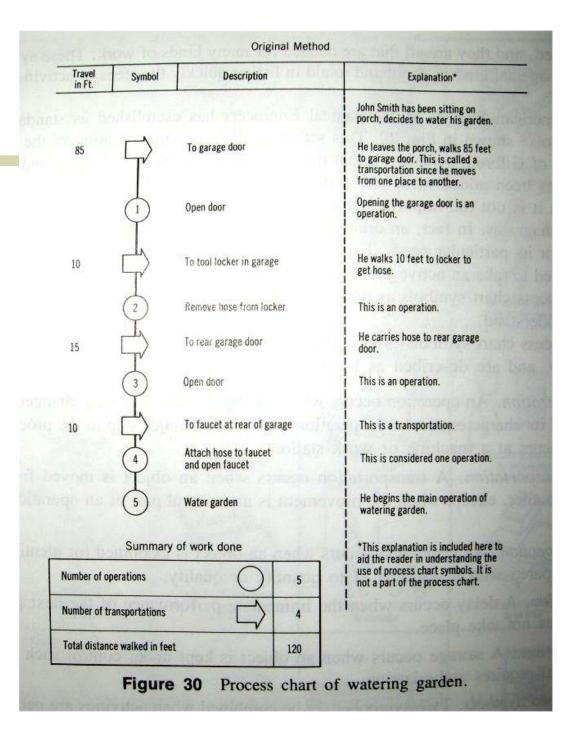


Figure 29 These process chart symbols save time in recording the steps used in doing wor

Combined Symbols. Two symbols may be combined when activities are performed at the same work place or when they are performed concurrently as one activity.

Process Chart



Process Chart

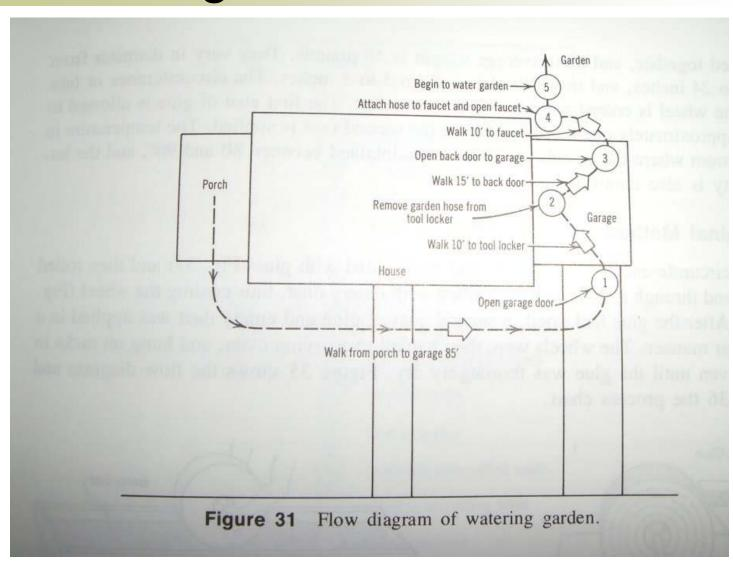
- In the office the process chart might show the flow of a time card, a material requisition, a purchase order, or any other form, through the various steps.
- The chart might begin with the first entry on the form and show all the steps until the form is permanently filed or destroyed.

SUBJ	sed Me	HARTEDRequisiti	on for small tools	DATE
		department	and ends at typist's desk in	CHART BY J. C. H.
DEPA	RTMEN	T Research labora	tory	CHART NO. R 136 SHEET NO. 1 OF 1
DIST. IN FEET	TIME IN MINS.	CHART SYMBOLS	PROCESS D	
			Requisition written by supervisor (one	сору)
		ODDO	On supervisor's desk (awaiting messen	nger)
65		OCTOV	By messenger to superintendent's sec	retary
Ħ		ODDO	On secretary's desk (awaiting typing)	CONTRACTOR OF THE PARTY OF THE
		SODV	Requisition typed (original requisition	copied)
15		OPDDA	By secretary to superintendent	-
		ODDO	On superintendent's desk (awaiting ap	pproval)
		ODDDV	Examined and approved by superinten	dent
n	9 11	ODODO	On superintendent's desk (awaiting m	essenger)
20	75/-11	OCTODY	To purchasing department	Colonel Section
		ODDO	On purchasing agent's desk (awaiting	approval)
		ODEDV	Examined and approved	
		ODDO	On purchasing agent's desk (awaiting	messenger)
5		OCTOV	To typist's desk	
5157.3		ODDO	On typist's desk (awaiting typing of pu	irchase order)
200	1		Purchase order typed	funds am un nominted pare
din	100	ODDDA	On typist's desk (awaiting transfer to n	nain office)
idu	100		dd be the first own mode.	unds polynolyson Harrison
Mil	blu		thursday this way. For t	nil s'ed sum montre pe l'en
mn	1		ed muty of the element	the of time in material deal.
		700□D△	to the tent must be to be	COLUMN SHEET SHEET SHEET
				I Datamana no mis mura
-	4			the state of the state of

FLOW DIAGRAM

- Sometimes a better picture of the process can be obtained by putting flow lines on a plan drawing of the building or area in which the activity takes place. This is called a flow diagram.
- Sometimes, both a process chart and a flow diagram are needed to show the steps in a manufacturing process, office procedure, or other activity.

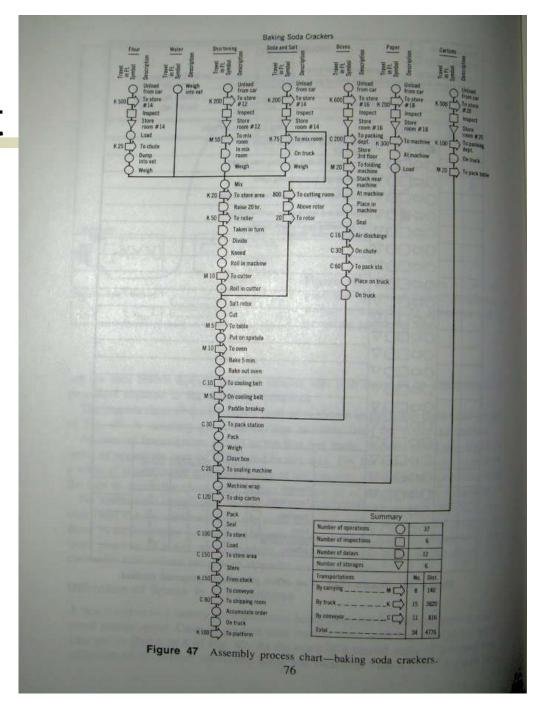
Flow Diagram



ASSEMBLY PROCESS CHART

- A special type of process chart, sometimes called an assembly process chart, is useful for showing such situations as the following:
 - when several parts are processed separately and are then assembled and processed together;
 - when a product is disassembled and the component parts are further processed,
 - when it is necessary to show a division in the flow of work, such as separate action on different copies of an office form.

Assembly Process Chart



GANG PROCESS CHART

- The gang process chart is an aid in studying the activities of a group of people working together. This chart is a composite of individual member process charts, arranged to permit thorough analysis.
- Those operations which are performed simultaneously by gang members are indicated side by side.
- The basic purpose of the chart is to analyze the activities of the group and then compose the group so as to reduce to a minimum all waiting time and delays.

Gang Process Chart

					NG								Ī	Ī	
OPERATION_	Unload ca	inned go	ods fro	m fre	ight (car p	y 2.	whee	l ha	nd t	ruck				OPERATION NO. TIO
SUBJECT_ V	/arehouse	operation							-	-					PART NO 45
														=	PRESENT (5)
DEPARTMENT	Jilippini						LOCA			B14-	H.	9		-	PROPOSED [
PLANT		, ,	,	,	,	_	CHAF	TED	BY.	,	134	0,	_	_	SHEET 1 OF 1
11				9.	///::::::::::::::::::::::::::::::::::::	///	///:	///	///	///	///:::::::::	///:::::::	//	1 1 1 1 2 3 4 5 6 7 8 8 8 9	No. OF GROUP 10 STEPS DESCRIPTION Load 2 cases on truck Load 2 cases on truck Move 2 cases forward In car Receive load - 4 cases 20 ft. loaded Release load 20 ft. unloaded Unload truck Stack on pallets Wait for work
1000	196	4)(3)	\times	⑤.	***									-	
0299	196	(5)(4)	(1)(1)	a) •	.50	10.00		100						-	
						•			•					-	
														-	
		* *			*			•			3		1.	-	
				•			•	•)()		•	-	
														-	
										•				L	
						7 .								L	
				3											
								•							
															Name and Address of the Owner, when the Owner,
	***			0 80					100						
					1					1					
				5 6								-			
2000	500	10 20	-	0 95						-					
	-	20	6	3 31	1	-	100	1	100			16		-	
	100	-	-	1	No.	- 000	-	-	16	-	1	1/2		F	
EMARKS	10 DVS	21 3016	-	or pale	7-00							F			SUMMARY
						4							or or		24

Figure 50 Gang process chart of unloading canned goods from freight car-present method

Analysis of Gang Process Chart

- Four steps are followed in analyzing a gang process chart.
 - First, the six questions what, who, where, when, how, and why are asked of the entire process.
 - Second, each operation and inspection is analyzed by utilizing the same six questions.
 - Third, the remaining transportations and storage are studied.
 - Fourth, the how question should be applied in a new way after refinements have been completed under step1, 2, and 3.

Analysis of Gang Process Chart

- This question is asked: "How should the gang be composed to reduce waiting time to minimum?" The following will assist the analyst to "balance" the gang under step 4:
 - Determine the class of operator having the largest amount of waiting time per cycle, and the class having the least.
 - Adjust the gang by decreasing number of operators least busy and increasing number of operators most busy. Generally, it is preferable to work toward a smaller rather than a larger gang.